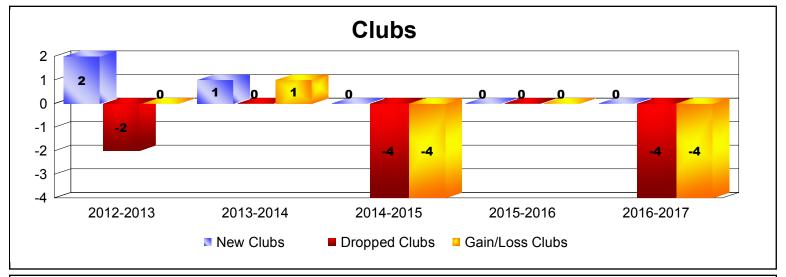
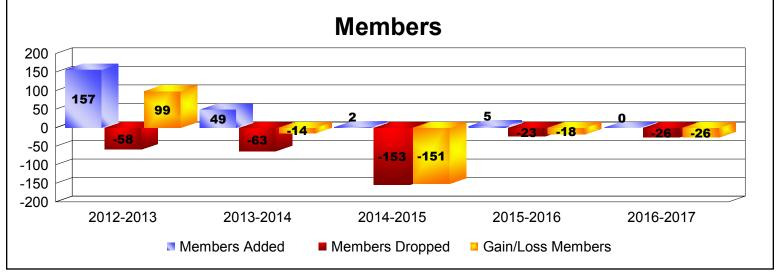
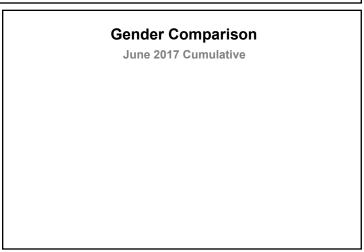
Disbanded DistrictsAs of June 2017 Cumulative

Year	New Clubs	Dropped Clubs	Gain/ Loss Clubs	New Members	Charter Members	Reinstate Members	Transfer Members	Total Member Added	Total Members Dropped	Gain/ Loss Members
2012-2013	2	-2	0	64	69	24	0	157	-58	99
2013-2014	1	0	1	15	25	9	0	49	-63	-14
2014-2015	0	-4	-4	1	1	0	0	2	-153	-151
2015-2016	0	0	0	5	0	0	0	5	-23	-18
2016-2017	0	-4	-4	0	0	0	0	0	-26	-26
Average	1	-2	-1	17	19	7	0	43	-65	-22









MBR0065 Page 1 of 1 7/21/2017 12:50:21PM